

Designing a reproductive resilience index for small pelagic fish in the southern Humboldt Current Upwelling Ecosystem

Andrés Ospina-Alvarez ^{1,2,3}, <u>Sebastián Vasquez</u>², Cristian Salas ²,

Sergio Núñez², Marco Arteaga² & Aquiles Sepúlveda²

1 Núcleo Milenio – Centro de Conservación Marina; Estación Costera de Investigaciones Marinas, Pontificia Universidad Católica de Chile, Chile.

2 Instituto de Investigación Pesquera (INPESCA), Chile

3 Mediterranean Institute for Advanced Studies (IMEDEA); Consejo Superior de Investigaciones Científicas - Universitat de les Illes Balears (CSIC-UIB). Illes Balears, Spain











Resilience in ecology and fisheries science

- Ecological resilience is the magnitude of disturbance that a system can tolerate before it shifts into a different state (stability basin) with different controls on structure and function (Holling 1973, Folke 2006, Sheffer et al. 2009)
- Pope et al. 2014: "Resilience management consists of actively maintaining a diversity of functions and feedbacks, steering systems away from critical thresholds at which they would tip into undesired regimes, and increasing the capacity of systems to cope with change."

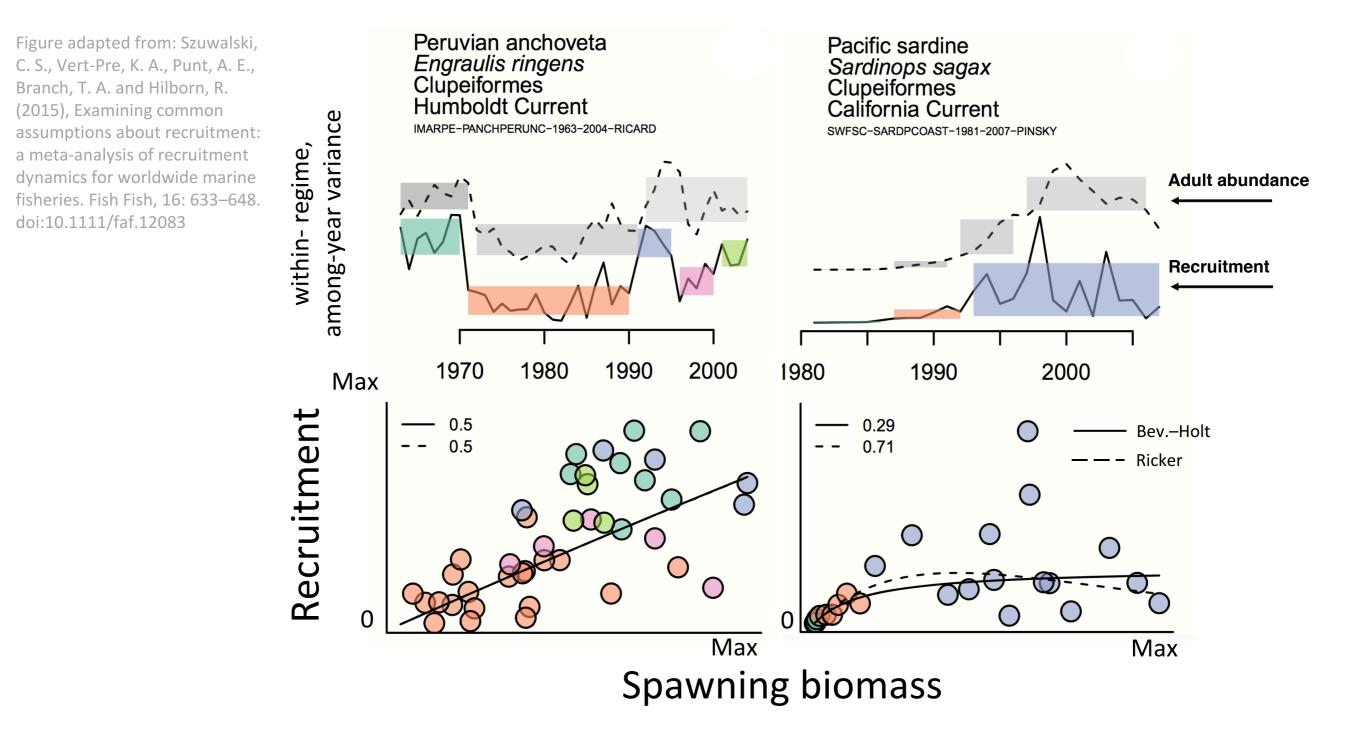
Resilience in ecology and fisheries science

• For at least one decade, Fishbase has used an index of "resilience to fishing pressure" based on a series of suggested values for several biological parameters that allow to classify a fish population or species into categories of high, medium, low and very low resilience or productivity (Musick, 1999 & American Fisheries Society AFS).

Table 1. Values of selected life-history parameters suggested for classifying the resilience / productivity of fish populations or species (Modified from Fishbase).

Parameter	High	Medium	Low	Very low
Threshold	0.99	0.95	0.85	0.70
r _{max} (1/year)	> 0.5	0.16 - 0.50	0.05 - 0.15	< 0.05
K (1/year)	> 0.3	0.16 - 0.30	0.05 - 0.15	< 0.05
Fecundity (1/year)	> 10,000	100 1000	10 - 100	< 10
t _m (years)	< 1	2 - 4	5 - 10	> 10
t _{max} (years)	1 - 3	4 - 10	11 - 30	> 30

Cross-correlation and the relationship between spawning biomass and recruitment



- Less than 20% of the stocks showed a pattern of productivity consistently driven by adult abundance (Vert-pre et al. 2013).
- Only 39% showed a positive relationship between recruitment and spawning biomass (Szuwalski et al. 2015).

Adult biomass

reproductive success

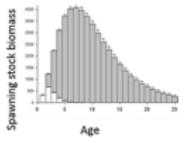
Fecundity

Reproductive potential is commonly based on spawning stock biomass, but in many marine species, spatial components of the life cycle may be more important to reproductive success.

However, fisheries management remains predicated on the concept that mature biomass drives longterm population productivity and yield (Vert-pre et al. 2013).

Management context:

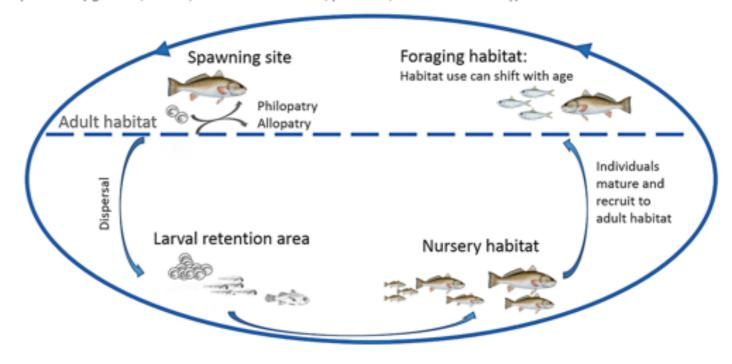
Harvest control rules=conserve some portion of mature females (reproductive potential based on spawning stock biomass as a proxy)



Ecological context:

Reproductive success=an individual's offspring survive to reproductive age

(affected by genetics, habitat, environmental factors, predation, and food availability)



Lowerre-Barbieri, S., DeCelles, G., Pepin, P., Catalán Ignacio A., Muhling, B., Erizan, B., Cadrin Steve X., Alos J., **Ospina-Alvarez, A**., et al. (2016) Reproductive resilience: a paradigm shift in understanding spawner-recruit systems in exploited marine fish. Fish and Fisheries.

FISH and FISHERIES

Original Article

Reproductive resilience: a paradigm shift in understanding spawner-recruit systems in exploited marine fish

Issue

Susan Lowerre-Barbieri^{1,2,*}, Greg DeCelles^{3,4}, Pierre Pepin⁵, Ignacio A Catalán⁶, Barbara Muhling ^{7,8}, Brad Erisman⁹, Steven X Cadrin³, Josep Alós ^{6,10}, Andres Ospina-Alvarez¹¹, Megan M Stachura ^{12,13}, Michael D Tringali¹, Sarah Walters Burnsed¹ and Claire B Paris¹⁴

Version of Record online: 17 SEP 2016 DOI: 10.1111/faf.12180 © 2016 John Wiley & Sons Ltd



Fish and Fisheries

Edited By: Tony Pitcher, Paul Hart and Gary Carvalho Impact Factor: 8.521 ISI Journal Citation Reports © Ranking: 2015: 1/52 (Fisheries) Online ISSN: 1467-2979

ſ

SEARCH

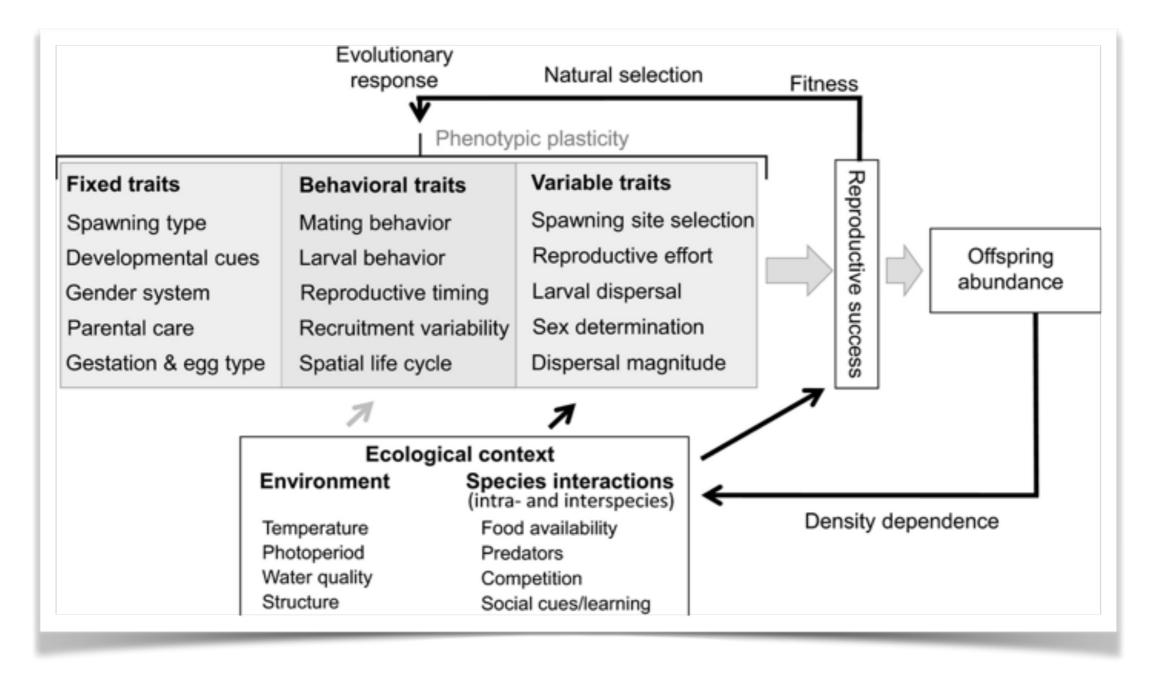
In this issue

Advanced > Saved Searches >

A new eco-evolutionary framework...

Reproductive resilience is the capacity of a population to maintain the reproductive success needed to result in long-term population stability despite disturbances (Lowerre-Barbieri et al. 2015)

A framework to better understanding of spawner-recruit systems

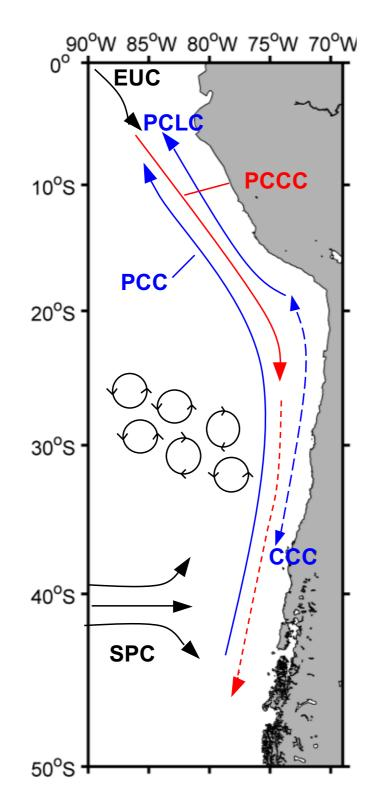


Lowerre-Barbieri, S., DeCelles, G., Pepin, P., Catalán Ignacio A., Muhling, B., Erizan, B., Cadrin Steve X., Alos J., **Ospina-Alvarez, A**., et al. (2016) Reproductive resilience: a paradigm shift in understanding spawner-recruit systems in exploited marine fish. Fish and Fisheries.

AIMS

 To design a reproductive resilience index for small pelagic fish in the southern Humboldt Current Upwelling Ecosystem as an alternative or complementary approach for fisheries management stock.

Study area and objective species



- Species focus of the study:
 - Jack mackerel (Trachurus murphyi)
 - Pacific sardine (Sardinops sagax)
 - Anchoveta (*Engraulis ringens*)
 - Common sardine (*Clupea bentincki*)
 - Patagonian sprat (Sprattus fuegensis)

Methods

- 17 traits of spawner-recruit systems was selected and classified in 6 main categories: Reproductive effort; demographic trends; reproductive timing; spawning site selection; larval dispersal potential & recruitment variability.
- Each of these 5 species was scored for its affinity to trait following the "fuzzy scoring" method using a scale of 0 to 5 (0 = no resilient to 5 = high resilient) (see Bremner et al., 2003 for further details).
- This assignment was based on available literature, experts' knowledge and information from the INPESCA database.
- When no information on a particular trait was available, information for closely related taxa (other species in the genus) was considered (Bolam and Eggleton, 2014).

Categories and traits

1. Reproductive effort

[A] Energy devoted toreproductive processes affectingskip spawning[B] Reproductive migration

- 2. Demographic trends[C] Growth rate[D] Natural mortality
- 3. Reproductive timing
 [E] Sexual maturity
 [F] Reproductive lifespan
 [G] Generation time
 [H] Spawning seasonality

- 4. Spawning site selection [I] Distance between spawning and nursery habitats [J] Distance between nursery and adult foraging habitats [K] Size of spawning area [L] Spawning window [M] Spawning site diversity [N] Spawning site fidelity [O] Food quality in spawning habitat
- 5. Larval dispersal potential[P] Predation in early life stages
- 6. Recruitment variability

Results

Е

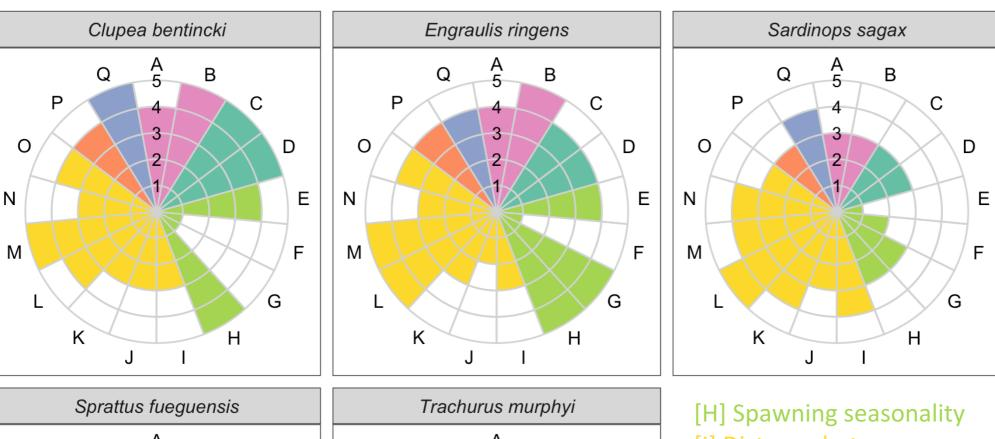
Important spawner-recruit system traits for pelagic fish in HCUE



Demographic trends arval dispersal potential

Recruitment variability Reproductive effort

Reproductive timing Spawning site selection



[A] Energy devoted to reproductive processes affecting skip spawning [B] Reproductive migration [C] Growth rate [D] Natural mortality [E] Sexual maturity [F] Reproductive lifespan [G] Generation time

Traits

- A 5 A Q В Q В Ρ С Ρ С 4 3 3 0 D D Ο 2 2 Е Ν Ν F Μ F Μ G G L Κ Κ Н Н J J
- [I] Distance between spawning and nursery habitats
- [J] Distance between nursery and adult foraging habitats
- [K] Size of spawning area
- [L] Spawning window
- [M] Spawning site diversity
- [N] Spawning site fidelity
- [O] Food quality in spawning habitat
- [P] Predation in early life stages
- [Q] Recruitment variability

Results

Table. Spawner-recruit system resilience, summary of trait scores in categories

Category	Clupea benticki	Engraulis ringens	Sardinops sagax	Sprattus fueguengis	Trachurus murphyi
Reproductive effort	5	5	3	4	5
Demographic trends	5	4	3	4	4
Reproductive timing	3	4	2	4	3
Spawning site selection	4	4	4	3	4
Larval dispersal potential	4	4	3	4	3
Recruitment variability	5	4	4	4	3
Spawner-recruit system resilience	4	4	3	4	4

Discussion

Table. Resilience to fishing pressure (from fishbase database)

Measure	Clupea bentincki	Engraulis ringens	Sardinops sagax	Sprattus fuegensis	Trachurus murphyi		
К	0.6	0.6-0.9	0.45	0.7	0.09-0.11		
tm	NA	1	2	NA	NA		
tmax	NA	3	13-25	NA	NA		
Batch fecundity	NA	>10000	10000	NA	NA		
Resilience to fishing pressure	High	High	Medium	High	Low		
Table. Spawner-recruit system resilience (this work)							
Spawner- recruit system resilience	4 (High)	4 (High)	3 (Medium)	4 (High)	4 (High)		

Perspectives

- Improve accuracy in fuzzy scoring to improve the definition of species affinity for each trait evaluated.
- Design an evaluation system to incorporate the knowledge of experts in the definition of the scores in each of the traits evaluated.
- Incorporate a greater diversity of species in the analysis to compare species that display different reproductive and ecological strategies.
- Discuss the incorporation of reproductive resiliency into the ecosystem-based fisheries management system.